



## Biodiversity Net Gain Implementation

Rachel Danemann
Regional Planning Manager- Midlands and SW

rachel.danemann@hbf.co.uk



## Introduction & Housekeeping



## Format of this Session Introduction to BNG

- Pre-ApplicationStatutory MetricSmall Sites Metric

Task One: Designing your scheme to maximise BNG

- During Application

Task Two: Ensuring BNG delivery

- Post Applications- BNG Plan
- Post Application- Delivery and Monitoring Task Three: Management and Monitoring BNG Q and A and key messages



#### The Basics

- BNG became mandatory for to deliver as part of the Environment Act on 12 February 2024.
- Applicants will need to compensate for biodiversity impacts on development sites.
- Habitat is used as a proxy for biodiversity and applicants must deliver a minimum 10% uplift.
- Losses and gains are measured via a statutory biodiversity metric.
- Land managers and developers will need to register and allocate biodiversity gains via a public register.







#### **Biodiversity Gain Hierarchy**

It must be demonstrated, in the Biodiversity Gain Plan, how the Biodiversity Gain Hierarchy has been followed in the approach to achieving IO% BNG. If the hierarchy has not been applied, justification must be provided.

Applying the hierarchy means delivering BNG in the following priority order:

A For onsite habitats of medium, high or very high distinctiveness:

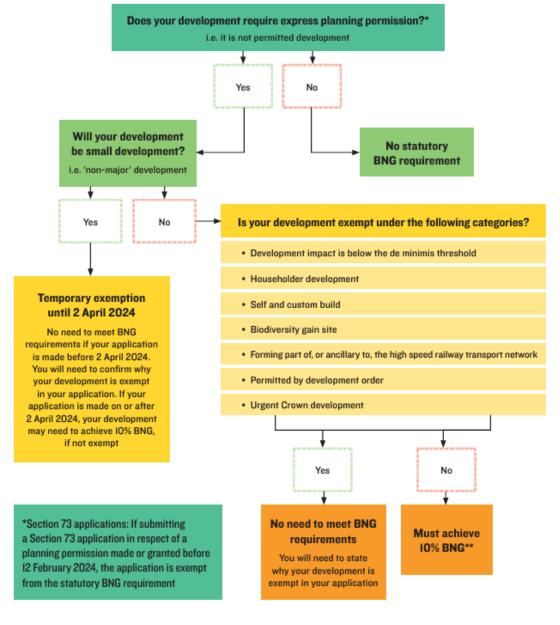
- I) first avoid adverse effects
- 2) where unavoidable, mitigate those adverse effects
- **B** Compensate for adverse effects to all onsite habitats by:
  - I) Onsite habitat enhancements
  - 2) Creation of new habitats onsite
  - 3) Registered offsite biodiversity gain
  - 4) Purchase of statutory biodiversity credits







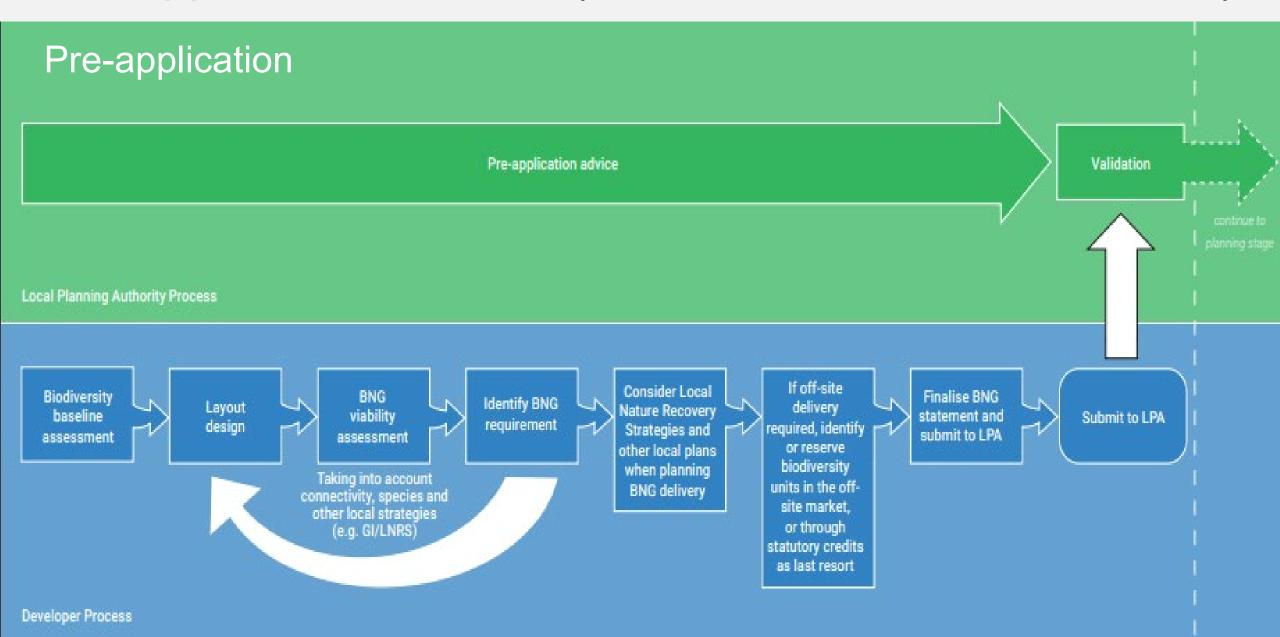
#### Is BNG required?

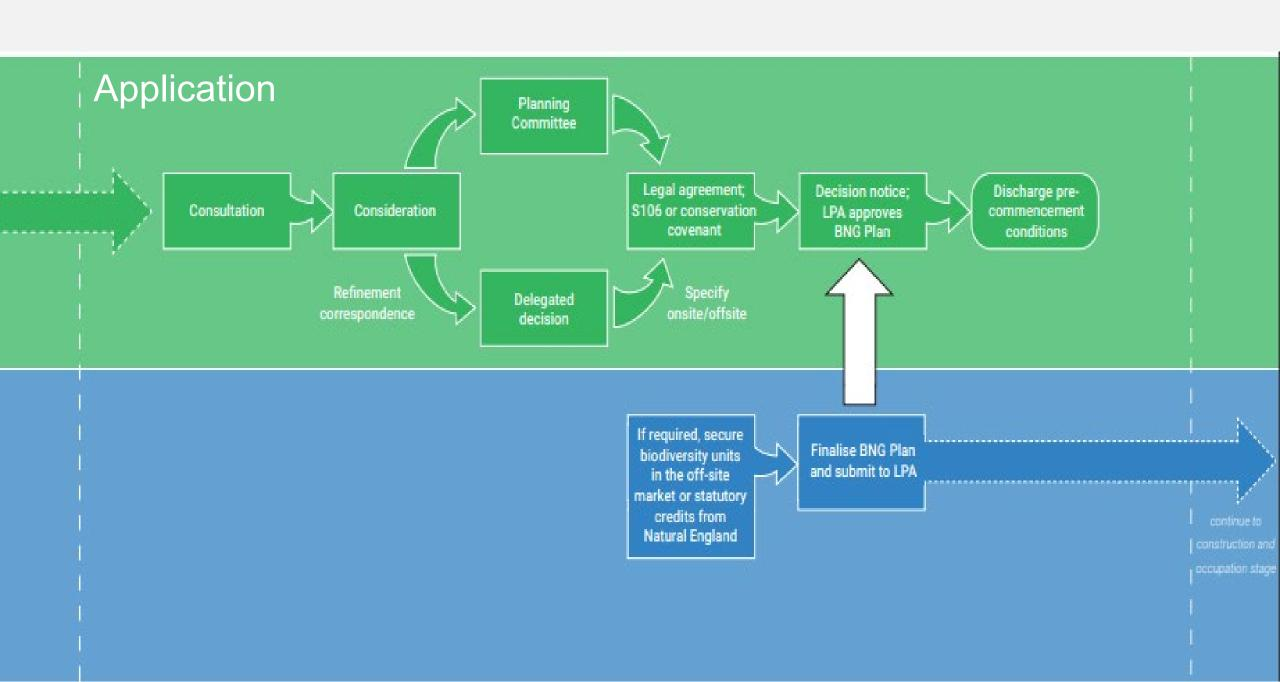


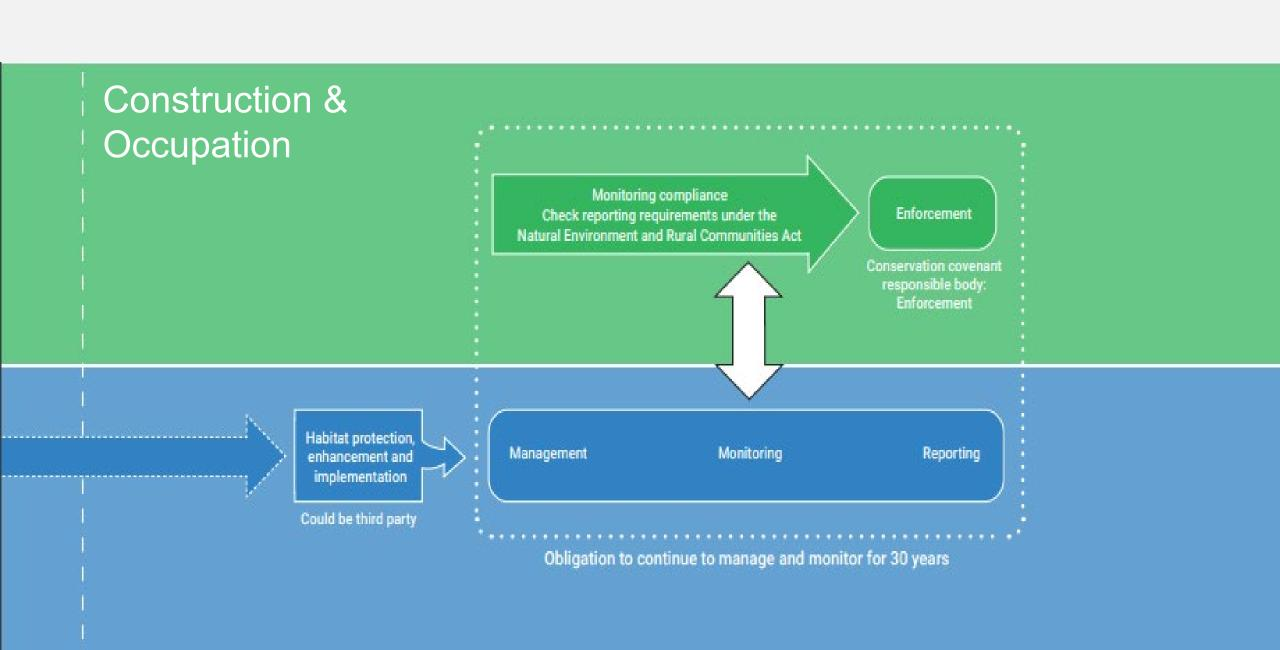




### The Application Timeline (c/o Future Homes Hub & PAS)








# Task One: Designing your scheme to maximise BNG



### The Application Timeline (c/o Future Homes Hub & PAS)




## Statutory Metric(s)

Statutory biodiversity metric tools and guides - GOV.UK (www.gov.uk)



## Task Two: Ensuring BNG delivery





#### **Biodiversity Gain Hierarchy**

It must be demonstrated, in the Biodiversity Gain Plan, how the Biodiversity Gain Hierarchy has been followed in the approach to achieving IO% BNG. If the hierarchy has not been applied, justification must be provided.

Applying the hierarchy means delivering BNG in the following priority order:

A For onsite habitats of medium, high or very high distinctiveness:

- I) first avoid adverse effects
- 2) where unavoidable, mitigate those adverse effects
- **B** Compensate for adverse effects to all onsite habitats by:
  - I) Onsite habitat enhancements
  - 2) Creation of new habitats onsite
  - 3) Registered offsite biodiversity gain
  - 4) Purchase of statutory biodiversity credits








# Task Three: Management and Monitoring BNG



## Biodiversity Gain Plan

Biodiversity gain plan (publishing.service.gov.uk)





## Q&A



#### **Key Messages**

- BNG is now going to be a key factor in most planning applications Pre-Application
- Although it is secured via a post permission condition, BNG need to be thought about as soon as possible in scheme design
- BNG needs to be considered at pre-app, during the application and post-permission

There is a lot of help and advice available from DLUHC, DEFRA, Future Homes Hub, Planning Advisory Service and HBF

#### Advice available at www.hbf.co.uk:

- Planning Practice Guidance;
- DEFRA guidance; and
- FAQs.









## The voice of the home building industry

HBF.co.uk | LinkedIn: the Home Builders Federation | X: @homebuildersfed